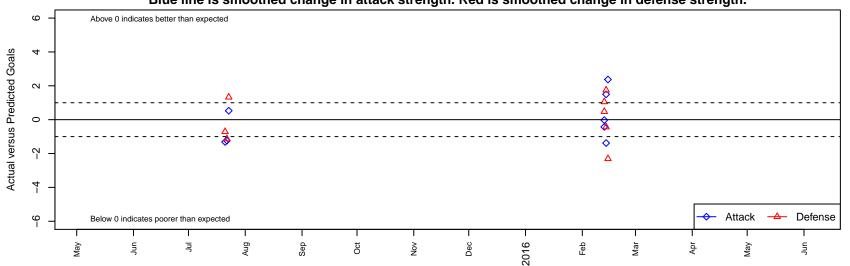
Sporting St Croix B98

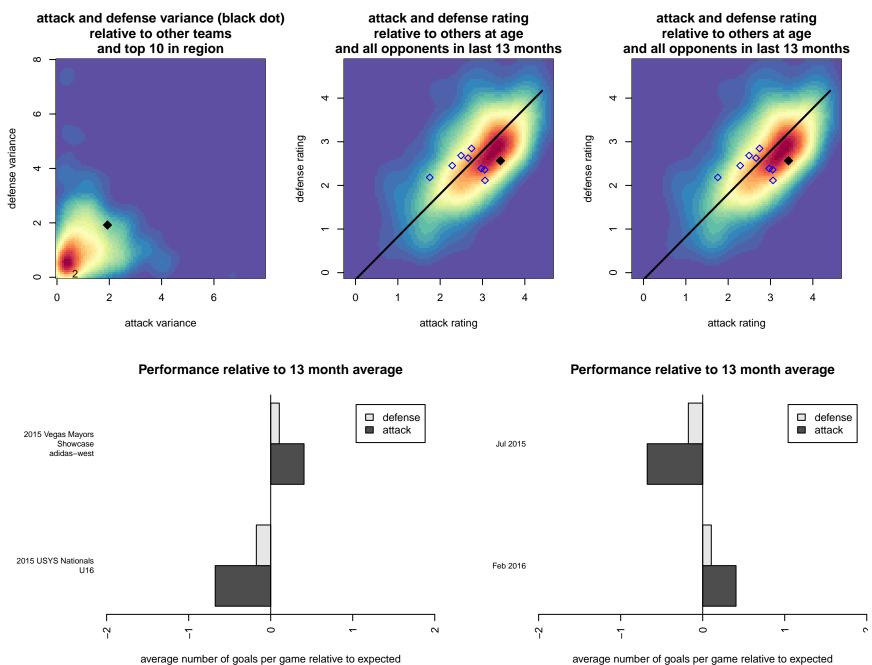
, MN B98 total strength=1664 attack=30.7 defense=13 alt names used: Sporting St. Croix (MN) (RII–C) SPORTING ST. CROIXPREMIER Venues played: 2015 USYS Nationals U16 2015 Vegas Mayors Showcase adidas–west

Sporting St Croix B98

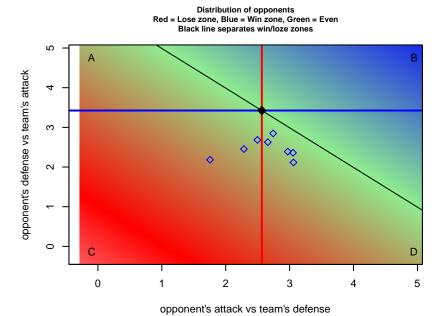
Dots are actual minus expected GF (blue circles) and GA (red triangles).

Blue line is smoothed change in attack strength. Red is smoothed change in defense strength.





average number of goals per game relative to expected



olot. A=Neither has attack advantage, B=Opponent has both attack and defense advantage, C=Opponent has both attack and defense disadvantage, D=Both have

date	home		away		venue	pred.home	pred.away
2016-02-15	Sporting St Croix B98	5	Chicago Fire Juniors Elite B98	4	2015 Vegas Mayors Showcase adidas-west	2.63	1.69
2016-02-14	Sporting St Croix B98	4	Real Henderson Black B98	2	2015 Vegas Mayors Showcase adidas-west	2.50	1.56
2016-02-14	Sporting St Croix B98	2	USA 99 United FC B98	0	2015 Vegas Mayors Showcase adidas-west	3.38	1.74
2016-02-13	Sporting St Croix B98	3	Pride SC 99 Copa B98	0	2015 Vegas Mayors Showcase adidas-west	3.43	0.47
2016-02-13	Union Sacramento FC B98	0	Sporting St Croix B98	2	2015 Vegas Mayors Showcase adidas-west	1.05	2.03
2015-07-23	Loudoun Red B98	0	Sporting St Croix B98	2	2015 USYS Nationals U16	1.33	1.47
2015-07-22	Sporting St Croix B98	1	CESA Premier B98	2	2015 USYS Nationals U16	2.24	0.86
2015-07-21	Penn Fusion SA B98	2	Sporting St Croix B98	0	2015 USYS Nationals U16	1.29	1.32